

Tweed Heads Market Update 2nd Half 2021



OVERVIEW

In Q2 2021, Tweed Heads* recorded a median house price of \$882,000, and a median unit price of \$557,000. This represents annual (Q2 2020 – Q2 2021) median price growth of 37.9% for houses and 18.5% for units. Between Q2 2020 – Q2 2021 total sales in both markets have increased, by 19.1% for houses (to 399 sales) and by 89.4% for units (to 339 sales). This is a clear indication of increased consumer confidence, with real returns on investment as price growth is accompanied by higher transaction volumes. Now is an opportune time for vendors to transact and achieve extraordinary results.

	CHANGE FROM LAST	YEAR	HALF YEAR
	House Sales	1	1
	House Median Price	1	1
	House Rental Price	1	1
	Unit Sales	1	1
	Unit Median Price	1	1
	Unit Rental Price	1	1

MARKET CONDITIONS

SALES MEDIAN PRICE Q2 2021





SALES AVERAGE DAYS ON MARKET Q2 2021





HOUSE

UNIT

RENTAL MEDIAN PRICE Q2 2021





RENTAL AVERAGE DAYS ON MARKET Q2 2021

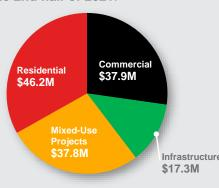




UNIT

FUTURE DEVELOPMENTS

Tweed Shire Local Government Area is set to see approximately \$139.2M worth of new projects commencing in the 2nd half of 2021.



These projects will stimulate economic growth and create large employment opportunities in Tweed Shire Local Government Area* (LGA), which will continue to have a positive spill-over impact on the real estate market.

A major mixed-use project in the 2nd half of 2021 is The Wharf Street Mixed Use Development (\$37.8M). This project will construct 144 units and commercial space in Tweed Heads. Tweed Valley Hospital Multideck Car Park (\$25.0M) is a significant commercial project that will supply an 8 storey multilevel car park that has the potential to create employment opportunities. \$46.2M of residential projects is planned across Tweed Shire LGA, adding 129 units/apartments, 6 townhouses, 158 dwellings, and 104 lots. A key project in Tweed Heads is the Fraser Drive Dwellings (\$27.5M, 110 dwellings).





129 Units/ Apartments

6 Townhouses





Dwellings 104 Lots

AVERAGE VENDOR DISCOUNT* KEY COMMENTS

Average vendor discount reflects the average percentage difference between the first list price and final sold price. A lower percentage difference (closer to 0.0%) suggests that buyers are willing to purchase close to the first asking price of a property.

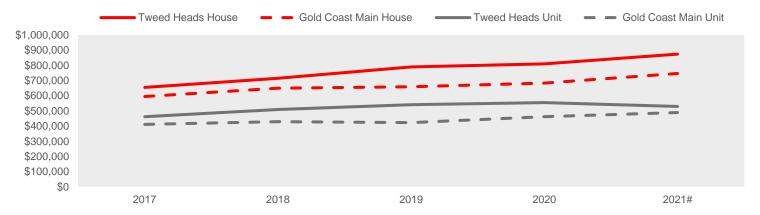


Average vendor discounts between Q2 2020 and Q2 2021 have swung to a premium of 0.1% for houses and tightened to -0.2% for units. The Tweed Heads* house market has shifted to favour vendors, where buyers must offer above the initial listing price. Now is the time for vendors to capitalise on their investments.

The suburb of Tweed Heads has historically outperformed Gold Coast Local Government Area (LGA) in both house and unit median prices. This trend has continued in 2021# for houses, but unit median prices have slightly softened. This provides a great opportunity for first home buyers to get into the market.

The dominant proportion of homes sold in Tweed Heads* across 2021^ were in the premium price bracket above \$850,000 (52.2%). Units also recorded a dominant price point of above \$650,000 (32.9%). Tweed Heads* shows a signs of a growing premium market, with long term capital growth expectancy.

MARKET COMPARISON



The market comparison graph provides a comparative trend for the median price of houses and units over the past 5 years. The main LGA profiled was chosen based on their proximity to the main suburb analysed, which is Tweed Heads.

■ Less than \$549,999

■\$550,000 to \$649,999

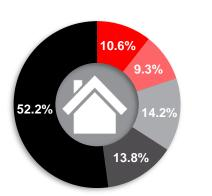
■\$650,000 to \$749,999

■\$750,000 to \$849,999

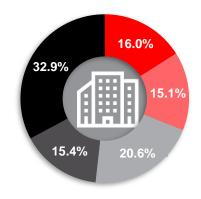
■\$850,000 and above

PRICE BREAKDOWN 2021[^]

HOUSES SOLD



UNITS SOLD



- Less than \$349.999
- **\$350,000 to \$449,999**
- ■\$450,000 to \$549,999
- ■\$550,000 to \$649,999
- ■\$650,000 and above



RENTAL GROWTH 2021€

In June 2021, house rental yields in Tweed Heads[¥] were recorded at a high 4.3%. In the 12 months to Q2 2021, the median house rental price increased by 25.5% to reach \$690 per week, while average days on the market declined by -14.8% (to 23 days). These figures indicate a surge in investment returns, inviting astute investors to enter the market.

3 bedroom houses have provided investors with +20.4% rental growth annually[€], with a median rent of \$650 per week.

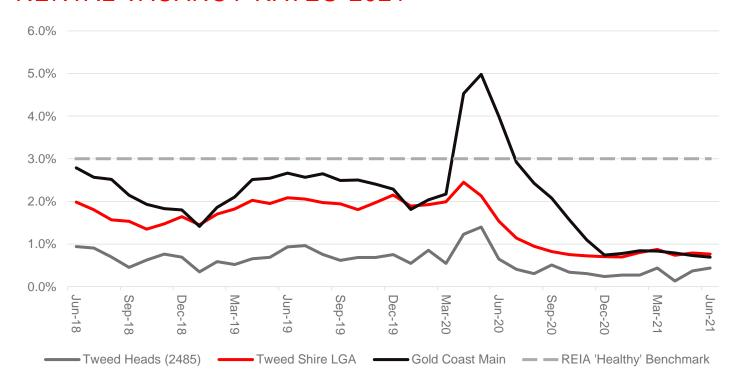
Also in June 2021, Tweed Heads\(^{\text{Y}}\) recorded a vacancy rate of 0.4\(^{\text{N}}\), below that of Tweed Shire LGA (0.8\(^{\text{N}}\)) and Gold Coast Main (0.7%). Vacancy rates in Tweed Heads⁴ have recorded historical lows in the past 3 months, and remain well below the Real Estate Institute of Australia's healthy benchmark of 3.0% as the economy recovers from COVID-19. There is a sustainable rental demand and investors can be confident of a conducive investment environment in Tweed Heads*.







RENTAL VACANCY RATES 2021



RENTAL YIELD 2021§



Tweed Heads[¥] (2485)



Tweed Shire LGA



Gold Coast Main



Tweed Heads* (2485)

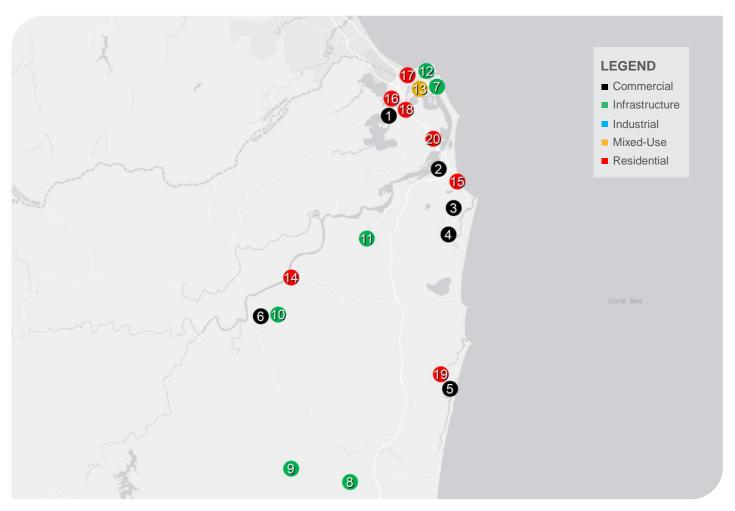


Tweed Shire LGA



Gold Coast Main

TOP DEVELOPMENTS MAP 2ND HALF 2021*



Location	Project [£]	Type	Estimated	Commence
Location	Troject	Турс	Value⊬	DateΨ
1	Fraser Drive Club House	Commercial	\$550,000	19/11/2021
2	Chinderah Bay Drive Restaurant & Cafe	Commercial	\$1,000,000	04/11/2021
3	Tweed Valley Hospital Multideck Car Park	Commercial	\$25,000,000	17/11/2021
4	Kings Forest Service Station	Commercial	\$4,500,000	29/11/2021
5	Mountbatten Court Serviced Apartments	Commercial	\$3,500,000	15/11/2021
6	Honeyeater Circuit Light Industrial Buildings	Commercial	\$2,000,000	08/11/2021
7	Tweed River Entrance Sand Bypassing Project	Infrastructure	\$1,000,000	12/12/2021
8	Northern River Rail Trail - Tweed Section	Infrastructure	\$8,000,000	13/08/2021
9	Ophir Glen Bridge Replacement	Infrastructure	\$1,320,000	11/10/2021
10	Lundberg Drive & Quarry Road Industrial Subdivision	Infrastructure	\$3,000,000	19/12/2021
11	Stotts Creek Landfill Cell C	Infrastructure	\$1,000,000	21/07/2021
12	Marine Rescue Point Danger Building	Infrastructure	\$1,900,000	07/12/2021
13	Wharf Street Mixed Use Development- (122 Units)	Mixed-use	\$37,844,000	01/11/2021
14	Riverway Drive Residential Subdivision- (35 Lots)	Residential	\$1,600,000	14/10/2021
15	Marine Parade Apartments- (7 Apartments)	Residential	\$3,000,000	17/11/2021
16	Kennedy Drive Townhouses- (6 Townhouses)	Residential	\$1,215,000	08/08/2021
17	Florence Street Dwellings- (40 Dwellings)	Residential	\$8,000,000	06/11/2021
18	Fraser Drive Dwellings- (110 Dwellings)	Residential	\$27,500,000	16/08/2021
19	Seabreeze Estate Residential Subdivision Stages 18a & 18b- (69 Lots)	Residential	\$2,400,000	24/09/2021
20	Oyster Point Road Dwellings- (8 Dwellings)	Residential	\$2,450,000	11/11/2021





OUR SERVICES INCLUDE

- · Advisory and consultancy
- Market Analysis including profiling and trends
- Primary qualitative and quantitative research
- · Demographic and target market Analysis
- · Geographic information mapping
- Project Analysis including product and pricing recommendations
- · Rental and investment return analysis

OUR KNOWLEDGE

Access to accurate and objective research is the foundation of all good property decisions.

OUR PEOPLE

Our research team is made up of highly qualified researchers who focus solely on property analysis.

OUR SERVICES

Our research services span over every suburb, LGA, and state within Australia; captured in a variety of standard and customised products.



Jason Abbott, Principal M +61 418 727 977 E jason@prdcoolangatta.com.au

PRD Coolangatta P +61 7 5536 5526 **F** +61 7 5536 7066

Suite 3, 56 Griffith Street Coolangatta QLD 4225

PRD.com.au/coolangatta

REFERENCES

- * Tweed Heads data and key indicators encapsulates aggregate property conditions within the Tweed Shire Local Government Area.
- ** Estimated values are based on construction value provided by the relevant data authority and does not reflect commercial and/or re-sale value.
- # 2021 encapsulates sales transactions for 1H 2021 (01/01/2021 30/06/2021).
- ^ 2021 encapsulates sales transactions for 1H 2021 (01/01/2021 30/06/2021).
- € Annual rental growth is a comparison between 1H 2020 (01/01/2020 30/06/2020) and 1H 2021 (01/01/2021 30/06/2021) house median rent figures.
- ¥ Tweed Heads market data encapsulates aggregate property conditions within the postcode of 2485.
- § Rental yields shown are as reported as of June 2021.
- A Project development map showcases a sample of upcoming projects only, due to accuracy of addresses provided by the data provider for geocoding purposes.
- £ Projects refers to the top developments within the Tweed Shire Local Government Area.
- μ Estimated value is the value of construction costs provided by relevant data authority, it does not reflect the project's sale/commercial value.
- ψ Commencement date quoted for each project is an approximate only, as provided by the relevant data authority, PRD does not hold any liability to the exact date.

Source: APM Pricefinder, Cordell Connect database, SQM Research, Esri ArcGIS.

Disclaimer: PRD does not give any warranty in relation to the accuracy of the information contained in this report. If you intend to rely upon the information contained herein, you must take note that the information, figures and projections have been provided by various sources and have not been verified by us. We have no belief one way or the other in relation to the accuracy of such information, figures and projections. PRD will not be liable for any loss or damage resulting from any statement, figure, calculation or any other information that you rely upon that is contained in the material.

Prepared by PRD Research. © All medians and volumes are calculated by PRD Research. Use with written permission only. All other responsibilities disclaimed. © Copyright PRD 2021.

